

Application News

LCMS-8050 High Performance Liquid Chromatograph-Mass Spectrometer

Analysis of Clopyralid in Manure Compost and Sludge Fertilizer Using a Triple Quadrupole Mass Spectrometer

Ayaka Minamimoto, Chigusa Ichikawa

User Benefits

- High-sensitivity analysis of clopyralid in manure compost and sludge fertilizer is possible using an improved method from Testing Methods for Fertilizers (FAMIC)
- Filter blockages during the pretreatment step can be avoided by using an improved purification procedure.

■ Introduction

Clopyralid (Fig. 1) is a herbicide in common use in North America and Australia, which is found in residual quantities in imported animal feed and thereby in the manure of livestock raised on this feed. Even at low concentrations, clopyralid in manure-based fertilizer can have an adverse effect on the growth of vegetables and flowers such as tomatoes, soybeans and sunflowers, incurring demand for a high sensitivity detection method.



Fig. 1 Structure of clopyralid

In this Application News, we demonstrate the analysis of clopyralid in manure compost and sludge fertilizer samples using the LCMS-8050 triple quadrupole mass spectrometer (Fig. 2). The method employed is an improved version¹⁾ of a method originally listed in Testing Methods for Fertilizers (2020)²⁾ published by the Food and Agricultural Materials Inspection Center (FAMIC).

Note: Shimadzu Corporation contributed to the report Analysis of clopyralid in manure compost using liquid chromatography-mass spectrometry: Validation through multilaboratory collaborative testing ³), also published by FAMIC.

Table 1: Analysis Conditions

[HPLC conditions] (Nexera™ X3)

Column : Shim-packTM Scepter C18-120,1.9 μm

(100 mm \times 2.1 mm l.D., 1.9 μ m)

P/N:227-31012-05

Mobile phase : A: 0.1% formic acid in water

B: Methanol

Time program : B.Conc. 5% (0 min) \rightarrow 60% (5 min) \rightarrow 95%(6 min) \rightarrow 5% (7-10 min)

3% (17.01-20 min)

Introduced into the MS at 1.4-5.5 min only using a

flow switching valve.

 $\begin{tabular}{lll} Flow rate & : 0.4 mL/min \\ Injection volume & : 5 \ \mu L \\ Column temp. & : 40 \ ^{\circ}C \end{tabular}$

[MS conditions] (LCMS-8050)

Ionization : ESI (Positive mode)

: MRM Mode Interface voltage : +0.5 kV Nebulizing gas flow · 31/min : 10 L/min Drying gas flow Heating gas flow : 10 L/min DL temp. : 150 °C Block heater temp. : 150 °C : 400 °C Interface temp. Probe position : +1 mm

MRM transition : m/z 191.90>146.10 CE -21 V m/z(Ref1) 191.90>110.10 CE -34 V



Fig. 2 The LCMS-8050

■ Analysis Conditions

The analysis conditions of the improved method are shown in Table 1, and the MRM chromatogram for a standard solution of 0.5 ng/mL clopyralid is shown in Fig. 3. Under these analysis conditions, clopyralid was eluted at approx. 3.5 min.

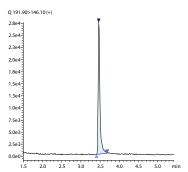


Fig. 3 MRM chromatogram for clopyralid (0.5 ng/mL)

■ Calibration Curve

Fig. 4 shows the calibration curve obtained for clopyralid in the concentration range 0.5-100 ng/mL. Excellent linearity was achieved with $r^2 > 0.999$.

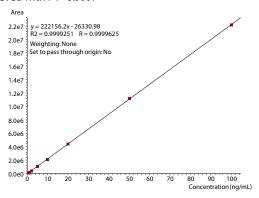


Fig. 4 Calibration curve for clopyralid

■ Pretreatment of Manure Compost and Sludge **Fertilizer**

6 manure compost samples (2 each of cattle, pig, and horse manure compost samples) and 2 sludge fertilizer samples were prepared. After drying at 40°C for approx. 60-70 hours, the samples were crushed with a pulverizer until they passed through a 500 µm screen. Then pretreatment was carried out according to the improved method¹⁾. In the original method²⁾, it was found that impurities in the extracted liquid tended to block the filter of the copolymer cartridge column, causing problems in purification. Therefore, we employed an improved procedure for the clean up (1) step described in section 8.2.c (4.2) of Testing Methods for Fertilizers (2020). Fig. 5 shows the original pretreatment workflow. In the clean up (1) step, before introducing the sample liquids into the copolymer column, we added a centrifugal separation step. For details, see references 1) and 3).

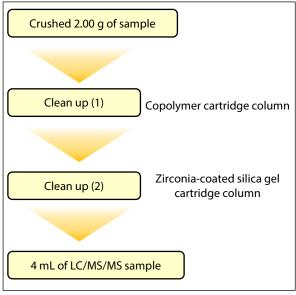


Fig. 5 Sample pretreatment

■ Analysis of Manure Compost and Sludge Fertilizer

The quantitative results for each sample are shown in Table 2, and MRM chromatograms (one for each sample type) are shown in Fig. 6. The amount of clopyralid detected varied between $18.5-143 \mu g/kg$.

Table 2 Quantitative results for each sample

Sample	Cattle manure compost		Pig manure compost	
Concentration in sample [µg/kg]	125	143	63.0	64.8
Sample	Horse manure compost		Composted sludge fertilizer	
Concentration in sample [µg/kg]	18.5	27.4	18.8	19.9

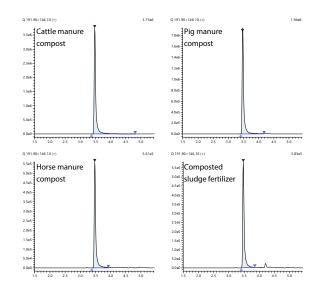


Fig. 6 MRM chromatogram for each sample (only one of each type of sample shown)

■ Conclusion

We carried out an analysis of clopyralid according to an improved version of the Testing Methods for Fertilizers (2020) method using the LCMS-8050 and a Shim-pack Scepter C18-120 column. We demonstrated that clopyralid could be detected with high sensitivity in samples of manure compost and sludge fertilizer.

References

- 1) Analysis of clopyralid in manure compost using liquid chromatography-mass spectrometry: An improved purification method, Research Report of Fertilizer Vol.14, 2021 http://www.famic.go.jp/ffis/fert/rrf/obj/rrf14-09.pdf
- [Pretreatment steps and analytical conditions given in English]
- 2) Testing Methods for Fertilizers (2020), Food and Agricultural Materials Inspection Center (FAMIC)
- 3) Analysis of clopyralid in manure compost using liquid chromatography-mass spectrometry: Validation through multilaboratory collaborative testing, Research Report of Fertilizer Vol.14, 2021

http://www.famic.go.jp/ffis/fert/rrf/obj/rrf14-10.pdf

[Pretreatment steps and analytical conditions given in English]

Nexera and Shim-pack are trademarks of Shimadzu Corporation or its affiliated companies in Japan and/or other countries.



Shimadzu Corporation www.shimadzu.com/an/

For Research Use Only. Not for use in diagnostic procedures

01-00352-EN First Edition: Jan. 2023

This publication may contain references to products that are not available in your country. Please contact us to check the availability of these products in your country.

The content of this publication shall not be reproduced, altered or sold for any commercial purpose without the written approval of Shimadzu. See http://www.shimadzu.com/about/trademarks/index.html for details

Third party trademarks and trade names may be used in this publication to refer to either the entities or their products/services, whether or not they

are used with trademark symbol "TM" or "@". Shimadzu disclaims any proprietary interest in trademarks and trade names other than its own

The information contained herein is provided to you "as is" without warranty of any kind including without limitation warranties as to its accuracy or completeness. Shimadzu does not assume any responsibility or liability for any damage, whether direct or indirect, relating to the use of this publication. This publication is based upon the information available to Shimadzu on or before the date of publication, and subject to change without notice